# THE UNITCHER OLD WORLD

LEGENDARY HUNT

#### Dear friend,

I hope this letter reaches you in good health... Are you still having boils? The witch doctor lady that I recommended in the last letter has undoubtedly seen worse things before, her lousy husband's face at the top of that list. How much this man has made my blood boil is a topic for a completely different occasion. I believe that I will be able to tell you this over a pint of harder liquor.

Meanwhile, I need to share some disturbing information with you. As I travel through the northern lands, I hear more and more often about grime, the very thought of which makes the hair curl on the back of my neck. Being on the trail for years, I have seen a lot - ghouls, drowners, and once I even had the chance to encounter an ekimmara! However, what I am writing about today seems to be much worse.

The monsters that many believed were only legends - fairytales - designed to frighten naughty children, turned out to be real... Terrifyingly real! Almost every day, I hear rumors of more travelers who have stumbled upon one of these mighty beasts. Yesterday, I received information that forced me to reach to you, my friend. These legendary beasts are getting bolder. They recently crushed the cities of Poviss and Kovir to dust; the local population lost their homes, and was forced to flee to Kaedwen. However, it is only a matter of time until it is no longer safe there as well.

Fortunately, I also heard that the witchers already know everything. They will have to abandon vampire and necrophage assignments for a while to deal with these more pressing - matters. The lesser evils can wait.

The world will not be at peace until the witchers deal with this issue. I sincerely believe they can do it; however, if something happened to me, I also send you the key to a bank locker, in an envelope. There you will find further instructions.

Hopefully, you won't have to use them. May Melitele protect you.

Sincerely devoted, Benno

Collected works by Benno Kobart, supplement, selection of letters





# COMPONENTS



7 Legendary Monster Miniatures



#### **24 Destruction Tokens**



1 Large Help Card



20 Special Fight Cards



12 Legendary Monster Movement Cards

7 Large Legendary Monster Cards

# GAME SETUP

**First, setup the base game as normal.** After, proceed to setup the Legendary Hunt as follows:

- 1. A large help card 1 is placed near the Trophy track:
  - The first time you use the expansion, use the "A" side of the card.
  - Side "A" is the basic version of the expansion; but if you decide you would prefer a longer game, use the "B" side.
- **2.** Players choose (or randomly determine) a Legendary Monster to use:
  - Place its large card 3 near the Main Board.

- Its **miniature** (4) is placed on the **Location** (5) shown on the large card.
- The remaining Legendary Monster cards and miniatures are returned to the box.
- 3. Shuffle the **Special Fight cards** (and place it near the large Monster card. (These cards are only used when fighting the Legendary Monster.)
- 4. The Player sitting to the right of the starting Player (called the last Player in this rulebook) shuffles the 12 Legendary Monster Movement cards together and places it as a face-down deck near themself. (See Legendary Monster Movement below for what to do with these cards.)
- 5. All **Destruction tokens** (8) are shuffled face-down and kept near the Main Board.



## GAMEPLAY

While playing with the Legendary Hunt Expansion, the overall gameplay remains the same with some changes explained in this rulebook. The biggest change is the win condition; now, to win the game, the Player needs to kill a Legendary Monster. The first Player to do so immediately wins the game.

## LEGENDARY MONSTER ·治��-

The Legendary Monster is present on the board from the beginning of the game.

Players may freely move onto and out of the Location occupied by the Legendary Monster. Players are not affected when the Legendary Monster moves into (or through) their Location.



Players may not use the Location Action of the Location occupied by the Legendary Monster. To remember it, place the Legendary Monster miniature on that Location Action.

## LEGENDARY MONSTER MOUEMENT

-\$\$¢\$\$-

After the last Player takes their Turn, they reveal the top card of the Movement deck to determine how the Legendary Monster moves. (This essentially occurs at the end of the Round, after each Player has taken a Turn.) Each Movement card has three pieces of information:

Players execute all the Movements shown on the card one by one:



The main Location, depicted with a large Location number.

The secondary Location, depicted with a small Location number.

The number of Movements, depending on the number of Players in the game.

- 1. For each Movement, the Legendary Monster is moved onto the neighboring Location that is closest to the main Location. The Legendary Monster cannot be moved onto Destruction tokens during Legendary Monster Movement!
- 2. If there are 2 equally close Locations, the last Player chooses which of the two Locations (without a Destruction token) the Monster moves onto.
- 3. If the Legendary Monster is occupying the main Location on the card, it moves toward the secondary Location, following steps 1 and 2.
- 4. If all of the closest Locations each contain a Destruction token, the last Player chooses any neighboring Location (without a Destruction token) to move it to.
- 5. If all neighboring Locations contain a Destruction token, this Movement, and all consecutive Movements this Turn are ignored.

#### A 2-Player Game Example

- 1. The Player draws a Legendary Monster Movement card. It's a 2-Player game so the Legendary Monster performs 2 Movements.
- 2. The Legendary Monster is occupying the main Location, so the last Player chooses the neighboring Location closest to the secondary Location (18) and moves the Legendary Monster to it.
- 3. The last Player places 1 face-down Desctuction token on Location the Legendary Monster moved from.
- 4. According to the Legendary Monster Movement card, the Legendary Monster moves twice during this Turn. The last Player repeats 2nd and 3rd steps, moving the Legendary Monster to the next closest Location (11).



## DRIVING THE LEGENDARY MONSTER AWAY

-\$\$\$&-

After performing at least one Movement in your Turn, you may decide to drive the Legendary Monster away. To do it, you must share the same Location with the Legendary Monster, then perform the following steps (in order) on your Turn:



- 1. Discard any 1 card from your hand.
- 2. Draw and reveal the top Legendary Monster Movement card from the Movement deck. Perform only 1 Movement toward the main Location depicted on the card. If the Monster is occupying the main Location, perform 1 Movement toward the secondary Location. (Follow the normal Movement rules, discard it as normal, and place a face-down Destruction token as normal).
- **3. (Optional)** Immediately perform the Location Action for your current Location.

#### Legendary Hunt Movement Clarifications

- Closest Location: a Location along a path that would require the least number of movement spaces to reach the marked Location.
- Each time the Legendary Monster leaves a Location, place 1 face-down Destruction token on the Location that the Monster just left. Place it on the Location art, so the Location Action is still visible and available.
- Multiple Destruction tokens may be placed during the same Turn.
- After completing the top-most Movement shown on the card, the last Player performs the next movement (if any), and so on.
- If the deck of the Movement cards ever runs out, shuffle its discard pile to create a new deck.

## **GAINING DESTRUCTION TOKENS**

-\$\$\$\$-

If a Player ends Phase I of their Turn on a Location with a Destruction token (before proceeding to Phase II) they draw and reveal that Destruction token. They gain the depicted bonus immediately, then they place the token face down near their Player Board.





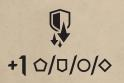
Gain 1 Gold and during Phase III, draw 1 additional card.

Lower your Shield level by 1 and during Phase III, draw 2 additional cards.

+ 📑

Gain a 0-cost card (following the standard rules); and, during Phase III, draw 1 less card.

Gain 1 level of a Specific Attribute, (e.g. Combat) shown on the token (if leveling-up, do not draw cards); and, during Phase III, draw 1 less card.



Lower your Shield level to 0 and gain 1 level of any Attribute (if leveling-up, do not draw cards).

After resolving a Destruction token, the Player completes Phases II and III of their Turn as normal.

## FIGHTING THE LEGENDARY MONSTER

Players may decide to attack the Legendary Monster just like any other Monster.

·论
<

If you have 1 or more face-down Destruction tokens, you take the first Fight Turn. Otherwise, the Legendary Monster takes the first Fight Turn.

The Player controlling the Legendary Monster shuffles all 20 Special Fight cards into a deck. Then, they put away a number of cards equal to the number of Destruction tokens that the attacking Player has.

The remaining cards are the Legendary Monster's Life Pool.

The attacking Player keeps their Destruction tokens.

The Legendary Monster has a Special Fight Ability that is used during the Fight.



The Legendary Monster has stronger attacks, as well as 4 Special Attacks that may appear during the Fight. If the chosen attack type (Charge or Bite) has a Special Attack shown on it, then the Player reads the attack description on the large Monster card.




### **Legendary Monster Protection**

The Legendary Monster has a level of Monster Protection that depends on the Player's position on the Trophy Track. It is shown on the large help card.

For the  $(\mathbf{A})$  side, the level of Monster Protection is 3/2/1/0.

#### For the **B** side, it is 4/3/2/1/0.



6

The Monster Protection level shows by how much Damage the Player's attack is lowered during each Player's Fight Turn. It affects all Damage dealt to the Monster (i.e. by Special Abilities, Potions, Combo, etc.).

For example: (Playing on the "A" side) The Player has 1 Trophy, so the Monster has 2 Monster Protection. In the Player's Fight Turn, the Player uses their Specialty that deals 1 Damage and it is cancelled by the Monster Protection. Then, the Player plays a Combo that deals 3 Damage – the 1 remaining Monster Protection lowers it by 1, so the Monster is actually dealt 2 Damage.

In the Player's next Fight Turn, the Monster Protection goes back to 2.

### **Fight Outcome**

If the Player kills the Legendary Monster, they win the game.

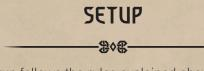
If the Player fails to kill the Legendary Monster, the Player is defeated and draws 1 Destruction token from the pool, gains its immediate bonus, and places it face down near their Player Board.



# SOLO MODE

The goal of the game is to hunt down the Legendary Monster before it brings too much destruction to the Continent.

While playing with the Legendary Hunt expansion, the overall solo gameplay remains the same as the standard solo mode with some changes explained below.




The setup follows the rules explained above with few differences:

Place 3 Monsters in the pool - a Level I Monster, a Level II Monster, and a Level III Monster.

Use the Solo help card that is part of the basic game components.

The Player decides whether they use the "A" or "B" side of the large help card.

Create a pool of a face-down Legendary Monster Movement cards and put the remaining ones (without looking at them) in the game box. The size of the pool depends on the difficulty level you choose:



## GAMEPLAY

The gameplay follows the rules explained above with few differences:

治今的

- If the Legendary Monster is unable to perform the Movement, the Player draws 1 Legendary Monster Movement card and places it on the top of the Legendary Monster Movement cards discard pile. They do not place the Destruction token on the Game Board.
- If the Player kills a Monster and gains the Trophy, they do not replace it with another Monster. If they drive the Monster away, they replace it with a new Monster of the same level as the driven away Monster.
- If the Player drives the Legendary Monster away, they do not draw a Legendary Monster Movement card. Instead, they choose any connected Location (without a Destruction token).
- The Legendary Monster's Life Pool is decsreaded by 1 card per each 2 Destructions tokens the Player possess (rounded down).

The Player wins the game if they manage to kill the Legendary Monster.

The Player loses the game if, at any point during the game, they need to draw a Legendary Monster Movement card and the deck is empty.

## LEGENDARY HUNT AND OTHER EXPANSIONS

#### -\$\$\$-

The Legendary Hunt may be combined with some other Expansions. During the first game with this Expansion, we suggest not to use any other Expansion. When Players are familiar with this Expansion, they may use the Legendary Hunt Expansion with:

- Mages Expansion
- Monster Trail Expansion
- Adventure Pack Expansion
- Skellige Expansion

If combining the Legendary Hunt and Skellige Expansions: place the large help card nearby the Game Board, below the Trophy Track. When a Player fights the Legendary Monster, remember to check the Legendary Monster's Protection according to the Player's position on the Trophy Track.



Game Design and Project Oversight Łukasz Woźniak

> **Story** Barnaba Drukała

**Translation** Aleksander Janus

**Marketing** Łukasz Simiński, Paweł Podgrudny

> Art Direction Dawid Bartłomiejczyk

**Graphic Design** Dawid Bartłomiejczyk, Michał Długaj

> **Miniature Design** Tomasz Kalisz, Robert Kurek

> > Map Art Damien Mammoliti

**Rulebook** Jonathan Bobal, Katarzyna Fiebiger, Łukasz Kempiński

> **Game Developers** Łukasz Szopka, Michał Gryń

Lead Playtesters Łukasz Szopka, Michał Sprysak, Przemysław Ciemniejewski, Ola Woźniak, Michał Gryń,

Pamper Playtesting Group

**Marketing Video** Tomasz Bar / Hexy Studio, Maciej Klimczak, Jan Szostakowski, Liwia Klupś CREDITS &



Game Development and Project Oversight Rafał Jaki

**Story Editors** Marcin Blacha, Tomasz Matera

**Copy Editors** Marcin Łukaszewski, Robert Malinowski, Ryan Bowd, Łukasz Gręda

> **Cover Art** Valeriy Vegera

Logo Design Irina Moraru

Miniature Design and Art Direction Paweł Maleńczuk, Dawid Kowal

Graphic Design and Art Direction Przemysław Juszczyk

**Marketing Video** Jacek Krogulski, Marcin Bawolski, Grzegorz Michalak, Adam Dudek

> **Video Producers** Michał Krzemiński, Magdalena Darda-Ledzion

Script and Voice Borys Pugacz-Muraszkiewicz

**Social Media and PR** Marcin Momot, Radek Grabowski, Alicja Kozera

> **Legal** Kinga Palińska

#### Illustrations

Adrian Smith, Ala Kapustka, Anna Podedworna, Bartłomiej Gaweł, Bogna Gawrońska, Bryan Sola, Diego De Almeida Peres, Grafit Studio, Karol Bern, Katarzyna Beus, Katarzyna Malinowska, Lorenzo Mastroianni, Maciej Łaszkiewicz, Manuel Castañón, Marek Madej, Nemanja Stankovic, Sandra Chlewińska, Yama Orce

CD PROJEKT®, The Witcher® are registered trademarks of CD PROJEKT S.A. © 2021 CD PROJEKT S.A. All rights reserved. All other copyrights and trademarks are the property of their respective owners.

8