BAIL EREARE Eal MAIGHED

HOUDINE

RULES



# THE UNMATCHED SYSTEM

Unmatched is a miniatures dueling game featuring fighters of all kinds—from the page to the screen to the stuff of legends. Each hero has a unique deck of cards that fits their fighting style.

You can mix and match fighters from any Unmatched set. But remember, in the end, there can only be one winner.



# **CONTENTS**





**GO** ACTION CARDS



3 HEALTH DIALS



2 CHARACTER CARDS



SIDEKICK TOKEN



I GAME BOARD



## HOUDINI

- ⊳ 30 action cards
- ⊳ 1 Houdini hero miniature
- ⊳ 1 Houdini character card
- ⊳ 1 Bess sidekick token
- ⊳ 2 Health dials

## THE GENIE

- ⊳ 30 action cards
- ⊳ 1 Genie hero miniature
- ▶ 1 Genie character card
- ⊳ 1 Health dial

Before you play for the first time, assemble the health dials by punching out the circles for each character and connecting them with a rivet.

# HEROES& SIDEKICKS

All of your characters in the battle are called your **fighters**, but your primary fighter is called your **hero**. Heroes are represented by miniatures that move around on the battlefield.

Your other fighters are called **sidekicks**. Heroes may have multiple sidekicks, a single sidekick, or no sidekicks at all. Sidekicks are represented by tokens that move around on the battlefield.

Each hero has a **special ability** noted on their character card. This card also lists your fighters' **stats**, including the **starting health** of your hero and their sidekick. Fighters' health is tracked on separate health dials. Fighters cannot gain health higher than the highest number on their health dial.



Players take turns maneuvering their fighters on the battlefield, playing schemes, and attacking their opponent's fighters.

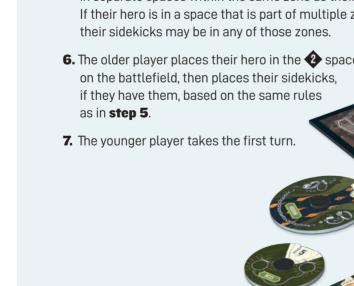
To win, you must be the first to defeat your opponent's hero, which happens when they are reduced to zero health.

# SETUP

- 1. Choose a battlefield and place it on the table.
- 2. Each player chooses a hero and takes the corresponding action cards, character card, hero miniature, sidekick tokens (if anv), and health dials.
- 3. Each player sets their hero's starting health and their sidekick's starting health on the matching health dials. Starting health is found on the character cards.
- 4. Each player shuffles their action cards to form a single deck and places it face down, then draws 5 cards as their starting hand.
- **5.** The younger player places their hero in the **1** space on the battlefield. If they have sidekicks, place them in separate spaces within the same zone as their hero. If their hero is in a space that is part of multiple zones, their sidekicks may be in any of those zones.

**6.** The older player places their hero in the **2** space on the battlefield, then places their sidekicks, if they have them, based on the same rules as in **step 5**.





#### **SPACES AND ZONES**

The battlefield is made up of circular **spaces** that the fighters will move between. Each space can only contain one fighter at a time.

Two spaces connected by a line are **adjacent**. Adjacency is used to determine targets of attacks and various card effects.

The spaces of the battlefield are divided into **zones**, which are indicated by different colors. All spaces with the same color are part of the same zone (even if they are in different parts of the battlefield).

If a space has multiple colors, it is considered to be part of multiple zones. Zones are used to determine targets of ranged attacks and various card effects.

This set contains the same battlefield on both sides of the board. On one side, the colored spaces are filled in with different patterns, which can be especially helpful for players with vision deficiencies. The other side has empty circles, where zones are only indicated by the circle's color. Both sides play exactly the same.



# **YOUR TURN**

On your turn, you **must take 2 actions**; you cannot skip an action. You may choose two different actions or the same action twice.

The possible actions are:

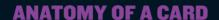



> SCHEME

> ATTACK

You have a **hand limit** of **7** cards. At the end of your turn, if you have more than **7** cards in your hand, you must discard down to **7** cards, placing any discarded cards in your discard pile.

Then it is your opponent's turn.





A overall card type

**Attack** 

Scheme Versatile (attack or defense)

Defense

**B** attack or defense value (if any)

C fighter allowed to use the card

D name of the card

**E** effect when played (if any)

F BOOST value

**G** deck that the card appears in

**H** number of copies in the deck

Each hero's deck is different, though they may share some cards with other heroes' decks.



# **ACTION: MANEUVER**

When you take the **maneuver** action, you first draw the top card of your deck, then you may move your fighters.

### **STEP 1:** DRAW A CARD (MANDATORY)

Draw the top card of your deck and add it to your hand.

You can have more than **7** cards in your hand during your turn. but you must discard down to 7 cards at the end of your turn.

Drawing cards — whether via the maneuver action or due to a card effect—is mandatory, unless otherwise specified.

When your deck is empty, your fighters are exhausted. If you need to draw a card while your fighters are exhausted, do not reshuffle your discard pile. Instead, each of your fighters immediately takes 2 damage.



## **STEP 2:** MOVE YOUR FIGHTERS (OPTIONAL)

Your character card lists your **move** value. During this step, you may move each of your fighters, one at a time, a number of spaces equal to or less than your move value. You may also choose to BOOST your movement (see next page).

When you move a fighter, each space they move into must be adjacent to their previous space. You **may** move a fighter through spaces occupied by other friendly fighters (i.e., your own fighters), but they cannot end their movement in an occupied space. You may **not** move a fighter through spaces occupied by opposing fighters.

You may move your fighters in the order of your choice, but must finish each fighter's move before starting the next. You are not required to move all of your fighters the same distance as each other; you get to choose for each fighter. You are allowed to move a fighter zero spaces.

If an effect ever lets you move your opponent's fighters, you must respect all of the same movement rules, but from your opponent's perspective.

When you take the **maneuver** action, you may **BOOST** your movement. To do this, discard 1 card from your hand and add that card's BOOST value to your move value. Ignore any effect on the discarded card.

Certain effects (like Houdini's The Big Reveal card) allow you to boost other things, such as the value of an attack.

Cards that can no longer legally be played — because the corresponding fighter or fighters have been defeated — may still be discarded from your hand to boost.

# ACTION: SCHEME

When you take the **scheme** action, you choose a scheme card (indicated by the  $\frac{4}{3}$  icon) from your hand and play it onto the table, face up.

You must declare which of your fighters is playing the scheme card; they are the **active** fighter. Each card in your deck indicates which fighters are allowed to play it. You may not play a scheme card if the listed fighters are defeated.

Resolve the card's effect, then place the card into your discard pile.

#### **DISCARD PILES**

Maintain your own discard pile. All cards, once played and resolved, should be placed in the discard pile. Keep your discard pile face up to differentiate it from your deck. Both you and your opponent are allowed to look through your discard pile at any time.



BOOST

# ACTION: ATTACK

When you take the **attack** action, you must declare which of your fighters is performing the attack; they are the **active** fighter. You may not take the attack action if you do not have an attack card in hand or if none of your fighters have valid targets to attack.

#### **STEP 1:** DECLARE TARGET

Any fighter may target a fighter in an adjacent space, regardless of what zone they are in.

Fighters with **melee** attacks (indicated by the  $\bigcirc$  icon) may only target a fighter in an adjacent space.

Fighters with **ranged** attacks (indicated by the **particle**) icon) may target an adjacent fighter **or** they may target a fighter anywhere in the same zone, regardless of adjacency.

#### **STEP 2:** CHOOSE AND REVEAL

As the attacker, you must choose an attack card from your hand and play it face down in front of you; it must be a card that your attacking fighter is allowed to use. Then the defender **may** (but is not required to) choose a defense card from their hand and place it face down in front of them; it must be a card that their defending fighter is allowed to use. Once both players have chosen their cards, reveal them at the same time.

### **VERSATILE CARDS**

Cards with the icon are versatile cards. They can be used as attack cards or defense cards. Versatile cards also count as both attack cards and defense cards for the purposes of other game effects.



# ACTION: ATTACK (CONTINUED)

#### **STEP 3:** RESOLVE COMBAT

Most cards have effects, with labels indicating when they occur: **IMMEDIATELY**, **DURING COMBAT**, or **AFTER COMBAT**. Unless otherwise specified, card effects are mandatory (which can result in dealing damage to your own fighters or other negative effects).

If two effects would ever appear to resolve at the same time, the defender's effect resolves first.

After cards have been revealed, resolve any effects that occur **IMMEDIATELY**. Then resolve any effects that occur **DURING COMBAT**.

Then determine the result of the combat. The attacker deals **combat damage** to the defender equal to the value of their played attack card. If the defender played a defense card, subtract the value of their played defense card first. For each damage that the defender takes, reduce that fighter's health by one, adjusting their health dial accordingly.

After the result of the combat has been determined, resolve any card effects that occur **AFTER COMBAT**. Even if a player's fighter is defeated during the combat, as long as that does not trigger the end of the game, any after combat effects of their played card still resolve.

After card effects are resolved, resolve any other game effects that occur after combat, such as a hero's special ability.

Finally, all played cards are placed in their respective discard piles.

#### WINNING THE COMBAT

Some AFTER COMBAT effects check to see who won the combat.

The attacker won the combat if they dealt at least one combat damage (i.e., damage to the defender from the attack itself, not from any effects).

The defender won the combat if they took no combat damage from the attack itself (even if they took damage from effects).



#### **DEFEATING A FIGHTER**

When one of your fighters is reduced to zero health, for any reason, they are **defeated**.

If your hero's sidekick is defeated, immediately remove that sidekick token from the battlefield.

If your hero is defeated, you immediately lose the game.



# WINNING THE GAME

When **your opponent's hero is defeated**, which happens when they are reduced to zero health, the game ends immediately and you win!

(In a team game, both opposing heroes must be defeated.)






**COMBAT EXAMPLE** 

Genevieve is playing the Genie.

Harry is playing Houdini.

It's Genevieve's turn, and she wants to attack Houdini with the Genie. Houdini is at 3 health.



Genevieve has a few options:

Careful What You Wish For, I Am Freed, and I've Made Sultans Out of Less. With Houdini so low in health, she decides to go with the biggest attack and plays Careful What You Wish For as her attack card, face down.

Harry has **Grand Escape** and **All Part of the Show** that he can play on defense. He decides to go with **Grand Escape**. He plays it as his defense card, face down.



**Grand Escape** has a **DURING COMBAT** effect. Harry uses **All Part of the Show** to BOOST the defense, adding its BOOST value of 2 to raise the defense to a 4. **All Part of the Show** also has a BOOST bonus, which resolves immediately. Houdini gains 2 health, putting him at 5. The value of both cards is 4, so the attack deals no damage.



Both cards have an **AFTER COMBAT** effect. The defender's card resolves first. Houdini won the combat since it was a tie, and Harry places him in a space on the other side of the board. Then the attacker's card resolves. The Genie lost the combat, so **Careful What You Wish For** deals 1 damage to an adjacent fighter. Unfortunately, Houdini is no longer adjacent, so it has no effect. It seems the crafty magician has outwitted the Genie this time.

# SPECIAL RULES FOR THIS SET

HOUDINI: BOOST TRICKS

When Houdini takes the maneuver action and boosts, instead of moving him as normal, you may place him in any valid space on the game board (one without another fighter). You cannot move Bess, his sidekick, in this way, but you may move her normally as part of that maneuver action, and she can still move the additional amount from the BOOST.



Additionally, some of Houdini's cards have BOOST bonuses. Whenever you use one of these cards to BOOST, whether as part of a maneuver action or as allowed by another card effect, you trigger the BOOST bonus effect. Resolve the effect immediately and place the card in your discard pile, then resolve the rest of the action as normal. These effects do not trigger when an opponent's effect uses your BOOST value, such as the Genie's **This Is No Parlor Trick**.



# GAMEBOARD: SECRET PASSAGES

The King Solomon's Tomb map features a system of secret passages that can be used by fighters to move quickly across the map. These passages are indicated by a symbol on certain spaces with a gray line leading away. A fighter can move from one space with a secret passage to any other space with a secret passage as if they were adjacent. Moving this way still costs 1 space of movement.

Spaces with secret passages are **not** considered adjacent for any other purpose, including melee attacks and other effects.

Large figures **cannot** move through a secret passage. (There are no large figures in this set.)



**EXAMPLE:** On the Genie's turn, they move their hero to a space with a secret passage with their first movement and then across the map to another space connected by a passage with a second movement.



NOTE: You cannot use Team Play rules with just the Houdini vs. The Genie set. You will need more figures and maps that have � and � spaces.

You can play Unmatched in **teams of 2**. Teammates sit next to each other on the same side of the battlefield, and they may communicate about their cards and tactics, but each player controls their own hero and sidekicks. Your teammate's fighters are considered friendly fighters. For team play with three players, one player will control both heroes and sidekicks for one team.

Choose a battlefield with four starting spaces. (Some battlefields have only two starting spaces and therefore cannot be used for team play.)

During setup, players place their heroes in alternating order:

- ► First player on Team A places their hero in the 
   ◆ space.
- Second player on Team ▲ places their hero in the ◆ space.
- Second player on Team places their hero in the ◆ space.

When placing their hero, each player also places their sidekicks within the same zone, as normal.

During the game, players take turns in alternating order:

- First player on Team ▲ takes their turn.
- ⊳ First player on Team **B** takes their turn.
- ightharpoonup Second player on Team lacktriangle takes their turn.
- ⊳ Second player on Team **B** takes their turn.

This order repeats for the rest of the game.

When a player's hero is defeated, immediately remove that hero miniature from the battlefield. That player still takes their turns as normal, as long as they have at least one sidekick left. If all of a player's fighters are defeated, they are eliminated and do not take any more turns.

When both heroes on one team have been defeated, the opposing team wins!





## **ICON REFERENCE**



This card can only be used to attack.



This card can only be used to defend against an attack.



This card can be used to attack or defend.



As an action, this card can be played for its effect.



**▶** This fighter may make ranged and melee attacks.



This fighter may only make melee attacks.

#### **CREDITS**

Houdini Deck Design: Sam Crane The Genie Deck Design: Adil M. Geresu

Game Restoration: Noah Cohen, Rob Daviau, Justin D. Jacobson, and Brian Neff Graphic Design: Jason Taylor, Lindsay Daviau, Ian Reed, and Jason D. Kingsley

Cover and Card Illustration: Peter Diamond Project Management: Suzanne Sheldon

Thank you to everyone who helped playtest the game! You're all wonderful people. We mean it.